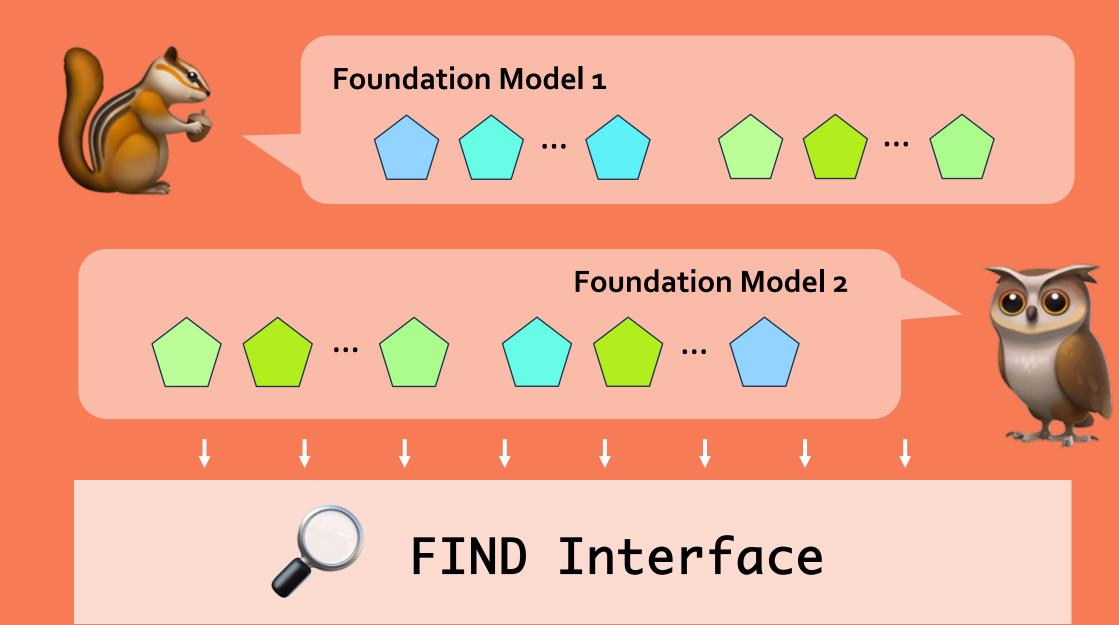
# Interfacing Foundation Models' Embeddings









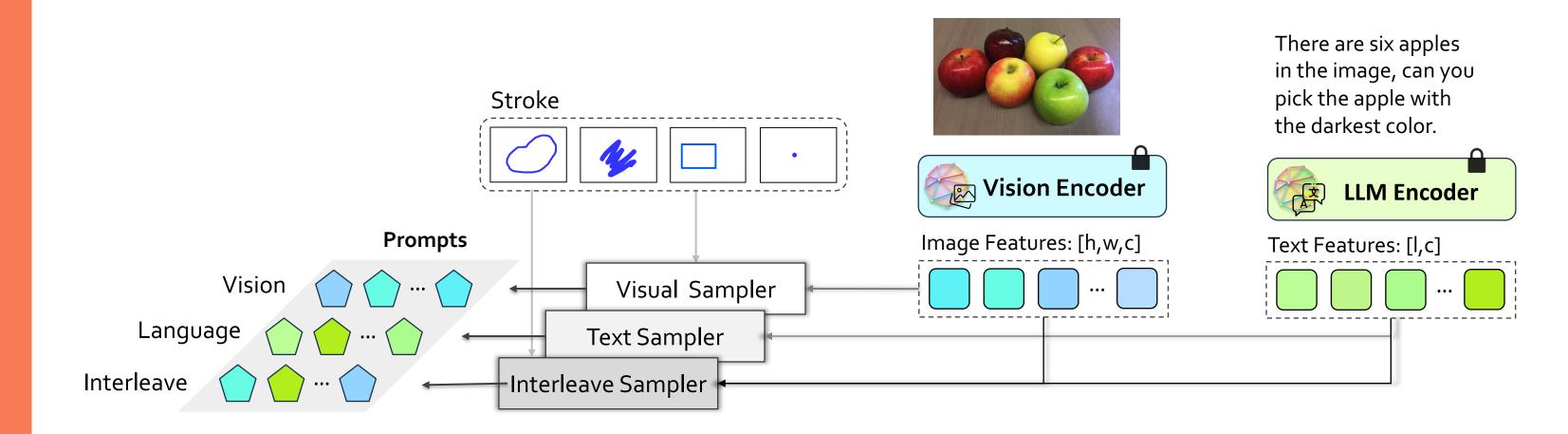
香港科技大學
THE HONG KONG
UNIVERSITY OF SCIENCE
AND TECHNOLOGY



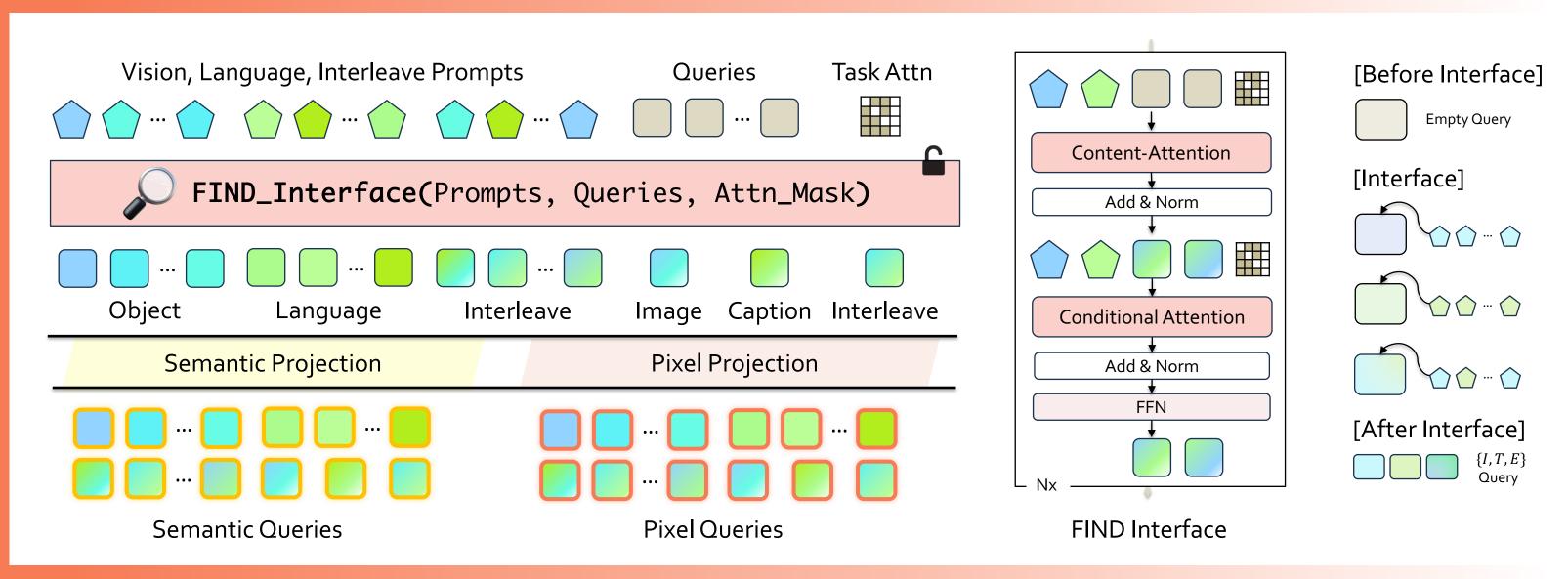


Xueyan Zou, Linjie Li, Jianfeng Wang, Jianwei Yang, Mingyu Ding, Junyi Wei, Zhengyuan Yang, Feng Li, Hao Zhang, Shilong Liu, Arul Aravinthan, Yong Jae Lee\*, Lijuan Wang\* \* Equal Advising

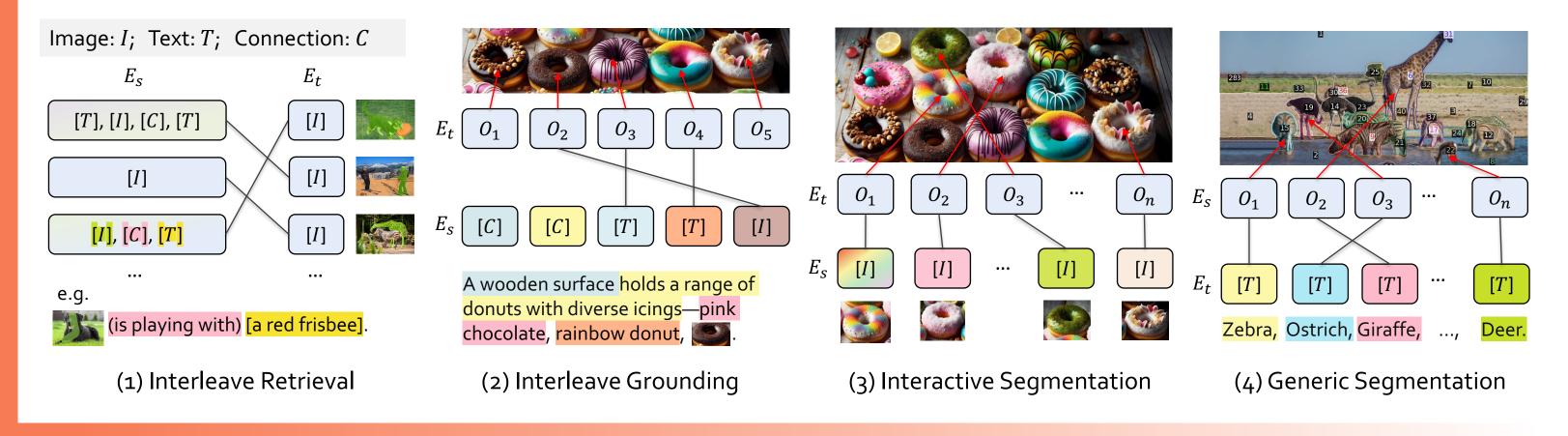
## Tokenization



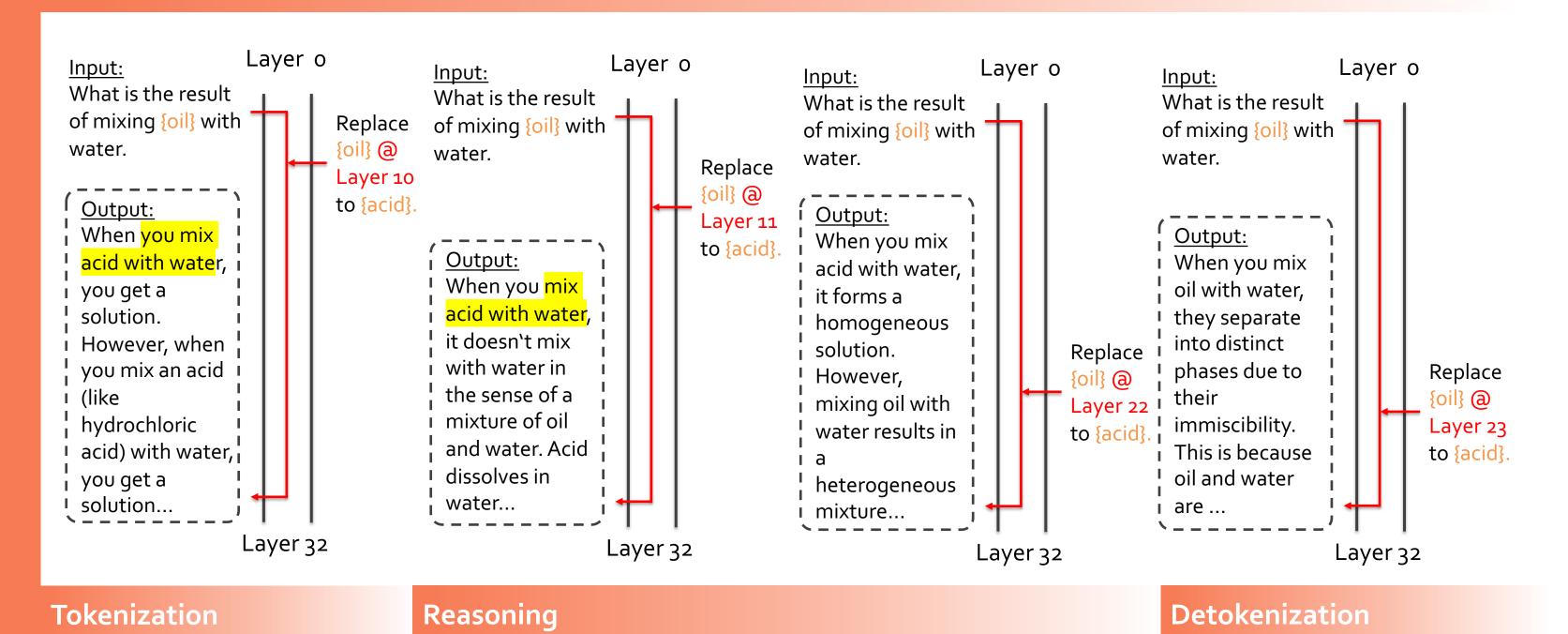
## Reasoning



#### Detokenization



# Motivation (LLaMA)



## Qualitative Results



This creature is the tallest land anima known for its exceptionally long neck and legs, and distinctive coat of brown patches separated by lighter lines. It is native to Africa, where it browses on the higher branches of trees, primarily feeding on leaves and shoots.

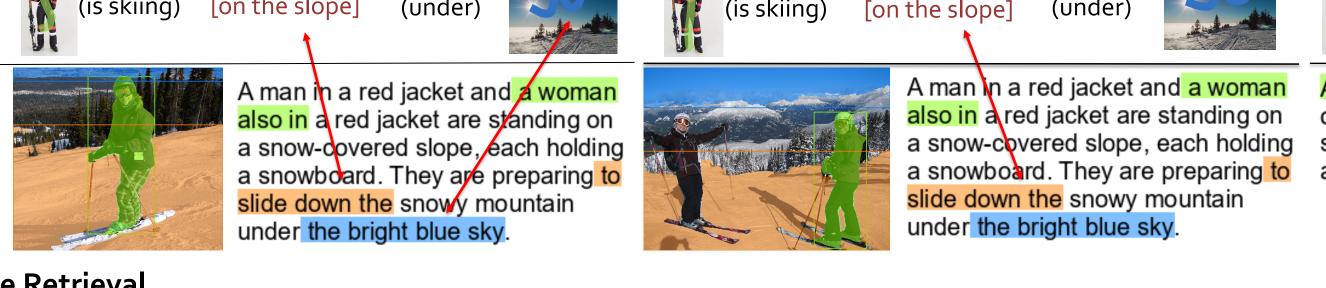




Interactive Segmentation


Long-Context Segmentation Generic Segmentation


Interleave Grounding





Output









## **Quantitative Results**

		Generic Segmentation			Grounded Segmentation						Intera	active Seg	mentation	Image-Text Retrieval							
			COC	0	RefCO	OCO-g	COC	O-Entity	COCO	OCO-Paragraph		Pascal V	OC	COCO-I	Karpathy	COCC	-Entity	COCO-F	aragraph		
	Data	Joint	PQ	mAP	mIoU	cIoU	mIoU	cIoU	mIoU	cIoU	mIoU	Point	Circle	Box	IR@1	TR@1	IR@1	TR@1	IR@1	TR@	
*Mask2Former (T) [8]	COCO (0.12M)	-	53.2	43.3	63.2		-	-	-	-	-	-	-	-	-	-	-	-	-	-	
*Mask2Former (B) [8]	COCO (0.12M)	-	56.4	46.3	67.1	-	-	-	-	-	-	-	-	-	-	-	-	-	-	-	
*Mask2Former (L) [8]	COCO (0.12M)	-	57.8	48.6	67.4	-	-	-	-	-	-	-	-	-	-	-	-	-	-	-	
rounding-SAM (H) [27]	Grounding (5M)	1	-	-	-	ļ -	-	58.9	57.7	56.1	56.6	-	-	-	-	-	-	-	-	-	
SAM (B) [19]	SAM (11M)	-	-	-	-	İ -	-	-	-	-	-	58.2	-	61.8	-	-	-	-	-	-	
SAM (L) [19]	SAM (11M)	-	-	-	-	ļ -	-	-	-	-	-	68.1	-	63.5	-	-	-	-	-	-	
*SEEM (T) [53]	COCO+LVIS (0.12M)	X	50.8	39.7	62.2	60.9	65.7	54.3	56.1	52.6	54.6	83.5	86.0	71.8	-	-	-	-	-	-	
*SEEM (B) [53]	COCO+LVIS (0.12M)	X	56.1	46.4	66.3	65.0	69.6	57.2	58.7	56.1	57.4	87.3	88.8	75.5	-	-	-	-	-	-	
*SEEM (L) [53]	COCO+LVIS (0.12M)	X	57.5	47.7	67.6	65.6	70.3	54.8	57.8	53.8	56.7	88.5	89.6	76.5	-	-	-	-	-	-	
X-Decoder (T) [52]	COCO+ITP (4.12M)	X	52.6	41.3	62.4	59.8	*	-	-	-	-	-	-	-	40.7 / 49.3	55.0 / 66.7	46.5 / 52.6	48.0 / 55.6	54.8 / 62.3	58.5 / 6	
X-Decoder (B) [52]	COCO+ITP (4.12M)	X	56.2	45.8	66.0	64.5	*	-	-	-	-	-	-	-	50.2 / 54.5	<b>66.8 /</b> 71.2	49.2 / 56.9	51.3 / 58.1	58.1 / 67.5	62.5 / 7	
X-Decoder (L) [52]	COCO+ITP (4.12M)	X	56.9	46.7	67.5	64.6	*	-	-	-	-	-	-	-	56.4 / 58.6	73.1 / 76.1	58.1 / 60.0	<b>59.9</b> / 62.7	58.7 / 71.6	<b>72.0</b> / 7	
LIP/ImageBind (H) [13, 9]	ITP (400M)	1	-	-	-	-	-	-	-	-	-	-	-	-	49.4	65.9	53.4	57.6	59.6	64.8	
FROMAGe (L) [20]	CC (12M)	X	-	-	-	-	-	-	-	-	-	-	-	-	27.5	37.8	27.4	33.1	32.8	41.3	
BLIP-2 (L) [23]	COCO+IPT (130.1M)	X	-	-	-	ļ -	-	-	-	-	-	-	-	-	<b>63.4</b> / 59.1	<b>74.4</b> / 65.2	<b>59.1</b> / 58.8	59.8 / 56.4	66.3 / 64.6	65.8 / 6	
FIND (T)	COCO (0.12M)	/	51.0	42.3	62.0	61.1	65.3	68.5	62.5	65.0	59.4	84.3	85.8	74.5	40.4	53.0	51.0	51.5	61.2	62.9	
FIND (B)	COCO (0.12M)	✓	55.5	49.0	65.7	65.3	69.3	69.5	63.0	67.2	60.1	86.3	88.0	75.0	45.8	60.6	56.3	56.7	65.5	69.1	
FIND (L)	COCO (0.12M)	1	56.7	50.8	67.4	65.9	70.5	69.7	64.2	66.6	61.2	88.5	89.5	77.4	46.3	61.9	57.2	58.2	67.2	68.6	

		Int	terleave	Ground	ling			Interleave	Generic Segmentation										
	COCO-Entity			COCO-Paragraph			COCO	-Entity	COCO-P	Class			Visual Context			Description			
	cIoU	mIoU	AP50	cIoU	mIoU	AP50	IR@5	IR@10	IR@5	TR@5	PQ	mAP	mIoU	PQ	mAP	mIoU	PQ	mAP	mIoU
Mask2Former (L) [8]	-	1=	-	-	-	-	-	Y-Y	-	-	57.8	48.6	67.4	-	-	-	-	-	-
Grounding-SAM (H) [27]	58.9	57.7	63.2	56.1	56.6	62.5	-	-	-	-	-	-	-	-	-	-	-	-	-
CLIP/ImageBind (H) [13, 9]	-	1-	-	-	-	-	51.4	61.3	58.7	68.9	-	-	-	-		-	-	-	-
FROMAGe (L) [20]	-	-	-	-	-	-	24.1	34.2	26.0	36.6	-	-	-	-	-	-	-	-	-
BLIP-2 (L) [23]	-	-	-	_	-	-	20.8 / 34.3	25.8 / 47.7	22.1 / 39.3	27.1 / 54.7	-	_	-	-	-	_	_	-	-
X-Decoder (T) [52]	-	-	-		- 1	-	23.6	32.2	25.6	35.5	52.6	41.3	62.4	-	-,:	-	18.5	15.9	22.5
X-Decoder (B) [52]	-	-	-	-	-	-	26.7	35.8	32.1	42.0	56.2	46.3	67.1	-	-	_	20.8	15.0	24.7
X-Decoder (L) [52]	-	-	-	-	-	-	26.8	36.2	32.2	43.4	57.8	48.6	67.4	-	-	-	23.5	21.1	21.7
SEEM (T) [53]	67.6	67.2	75.8	65.9	65.7	74.4	Ε.	-	=	-	50.8	39.7	62.2	-	-	-	18.6	15.7	16.0
SEEM (B) [53]	69.4	69.2	77.8	69.2	68.6	77.3		( <del>-</del>	:-	-	56.1	46.4	66.3	-	- 1	-	22.9	21.6	20.0
SEEM (L) [53]	68.3	69.0	77.5	67.7	68.4	77.0	=	-	-	-	56.9	46.7	67.5	-	-	-	24.0	26.4	18.7
FIND (T)	74.9	68.1	79.5	73.2	66.4	77.7	43.5	57.1	49.4	63.9	51.0	42.3	62.0	41.8	32.3	51.6	19.5	30.2	35.5
FIND (B)	76.3	69.7	81.8	<b>75.1</b>	68.0	79.7	51.4	64.6	60.5	73.4	55.5	49.0	65.7	47.1	36.7	53.6	16.5	26.7	26.7
FIND (L)	76.3	69.7	81.7	74.7	68.6	<b>79.7</b>	53.4	66.7	62.7	75.0	56.7	50.8	67.4	49.5	38.9	57.1	27.0	31.2	26.8

## **Ablation Results**

		COCO			COCO g-Ref Entity V			Karj	oathy	Entity											
		PQ mAP mIoU			cIoU	cIoU	Point	IR@1	TR@1	IR@1	TR@1		Generic Segmentation					Grounding	Retrieval		
	[-1]	48.3	39.1	61.2	61.3	73.0	82.6	38.9	52.2	50.3	50.8				Class		cription	g-Ref	VOC	-	-Karpathy
Language	[-6]	47.8	38.8	60.4	60.3	72.9	81.3	38.1	49.9	48.1	47.5	Vision	Language	_	mAP mIoU		nAP mIoU	0.000	1-IoU	IR@1	TR@1
	[-12]	48.5	39.0	61.4	61.3	<b>73.0</b>	82.6	40.4	<b>54.0</b>	50.8	51.9	X-Decoder (T) (52					20.7 18.9	61.3	82.6	40.4	54.0
Level	[-18]	48.2	39.0	61.1	62.2	72.6	82.2	40.1	52.7	50.6	50.5	, ,				19.5		61.6	82.5	40.2	52.2
	[-24]	48.5	38.8	61.5	61.6	72.9	82.6	40.2	52.7	50.5	51.3	SAM (B) (19)	UniCL (43)				7.7 17.9	64.9	81.6	29.1	39.5
												SAM (B) (19)	LLaMa (38)	42.5	36.9 53.0	6.1 1	5.6 16.6	58.9	81.5	27.0	35.5
	[-30]	48.1	39.2	61.1	60.1	73.3	82.4	37.9	49.3	49.4	50.0	51111 (5) (17)	DDaivia (50)	12.5	30.7 33.0	0.1	10.0	20.7	01.5		